

### Measurements of water quality

Profile measurements at the Klostersee, Ebersberg, Bavaria

What factors are at play in the complex ecosystem of the Ebersberger chain of ponds and how can readings be taken about the current condition of a body of water? Seminarians of the Grafing Gymnasium at Ebersberg studied these questions in the field laboratory.

## Influence of wind and radiation on the temperature distribution in the lake

Temperature changes in the water, by sunlight, for example, lead to temperature stratification due to density changes in stagnant water. The changes in water density are thus non-linear, so, for example, the difference between 27 °C to 28 °C is 35 times greater than that of 4 °C to 5 °C. The so-called density anomaly of water, which has its highest density at 4 °C, plays a large role here. Due to the high specific heat of water (1Kcal  $\cdot$  °C  $\cdot$  kg<sup>-1</sup>) it indeed warms up slower than air, but once heated, also gives up that energy slower. This results, among other things, in the mitigating effect of large bodies of water on the climate, see e.g., the island of Mainau in the Bodensee.

When, after the spring circulation, the supply of heat increases with increasing solar radiation and the density differences are therefore greater, the wind can no longer supply enough power to mix the entire body of water. A boundary forms between the turbulent surface layer and the underlying stagnant water body. The energy needed to eliminate this stratification becomes ever greater with increasing heating and water exchange does no longer take place. This is of great ecological importance, since the exchange of oxygen, nutrient salts, etc. is thus inhibited.

The temperature curve in Klostersee shows stratification of the water column only with sustained high surrounding temperatures in June 2014. (Fig. 3)

As the measurements show, the summer stratification in the shallow Klostersee is not stable. With strong winds, as was the case in June 2015, recirculation of the nutrients released from the sediment into the trophogenic zone may be enabled (see also conductivity). In addition, the dilution effect in shallow lakes is less than

#### MEASURING EQUIPMENT: Vertical measurements were

vential measurements were performed on the Klostersee with the multi-parameter instrument Multi 3430 from WTW GmbH. The sensors Sentix® 940 were used for pH, FDO® 925 for oxygen and temperature and TetraCon® 925 for conductivity



Fig.1: Klostersee Ebersberg



Fig. 2: Multi-parameter measurement on the Klostersee

that in deep lakes. As a consequence, this shallow lake responds very quickly with strong algal growth to nutrient import from the previous chain of ponds.

# What does the oxygen curve say about the lake?

The oxygen content of the water is of fundamental importance for all organisms in the lake that depend on respiration. The input of oxygen into the Klostersee mainly depends on the photosynthesis of algae and the solubility equilibrium (SE) of atmospheric oxygen in the water. This SE essentially depends on the air pressure and temperature. The higher the air pressure and the lower the water temperature, the more oxygen dissolves in the water. The measurement on 03/22/2014 occurred during the spring bloom of diatoms and golden algae, Fig. 4, and is reflected in the high saturation values over almost the entire water column. The typical clinograde distribution of a eutrophic lake is found on 06/12/14: The epilimnion is supersaturated with oxygen, while  $O_2$ depletion prevails in the hypolimnion, which can lead to anaerobic conditions in the depths. (Fig. 5)

### What does the pH value have to do with photosynthesis?

The pH of a body of water is greatly affected by the concentration of carbon dioxide ( $CO_2$ /carbonic acid equilibrium).  $CO_2$  consumption by the photosynthesis of algae shifts the pH value into the alkaline range,  $CO_2$  production from degradation processes shifts into the acidic range. In eutrophic lakes, the  $CO_2$  content decreases in the epilimnion through photosynthesis. The  $CO_2$  concentration in the deep layer greatly increases through the respiration of bacteria. The pH values of the measurements show correspondingly complementary behavior. This can be observed especially well in the Klostersee on 06/12/2014. (Fig. 6)

## Conductivity as a measure of nutrient salts in the lake

Conductivity represents a sum parameter for the ion content in the water. This is a quick quick way to determine trends in the distribution of ions in Klostersee, especially using field measurements from students. If there is sufficient light and higher temperatures, dissolved ions (nitrate/phosphate) are consumed by aquatic plants and algae in upper layers of water. When the algae die off, their dead biomass sinks to the bottom where it is remineralized, thus resulting in increased conductivity values above the lake floor. In shallow lakes like the Klostersee, the distinctively low

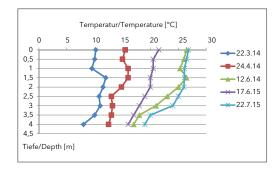


Fig. 3: Temperature distribution in the Klostersee




Fig. 4: Phytoplankton of the Klostersee for the spring bloom

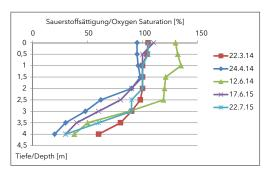


Fig. 5: Oxygen saturation in the Klostersee

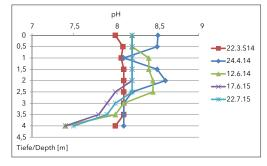


Fig. 6: pH-values in the Klostersee

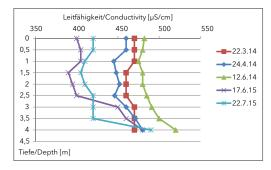


Fig. 7: Conductivity values in the Klostersee

summer stratification and alleviated wind mixing allows the remixing of these remineralized ions into the productive zone of the lake, where they lead to lake-internal fertilisation and new growth of algae.

#### Water transparency (Secchi depth) as an indicator of algae content in the lake

The growth of algae correlates with the so-called Secchi depth, a measure for the water transparency of a lake. The higher the algae biomass, the lower the Secchi depth (Fig. 8). Secchi depths with values of about one meter indicate high nutrient load in the Klostersee.

#### **Conclusion:**

On-site measurements with portable meters, with their easy operation and the possibility of immediate use in the field, enable young researchers to be able to quickly understand relationships between metrics, learned theory and cause-effect chains in the lake ecosystem. The findings obtained contribute to being better able to evaluate and reflect on behavioral patterns and their impact on the immediate environment.

**Dr. Roswitha Holzmann,** limnology and species protection assessments (roswitha.holzmann@ebe-online.de)

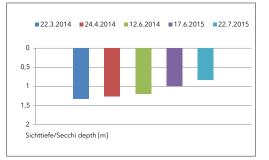


Fig. 8: Secchi depth in the Klostersee

Any further questions? Please contact our Customer Care Center:

WTW Wissenschaftlich-Technische Werkstätten GmbH Dr.-Karl-Slevogt-Straße 1 D-82362 Weilheim Deutschland Telefon: +49 881 183-0 Fax: +49 881 183-420 E-Mail: Info.WTW@Xyleminc.com

#### www.WTW.com

Alle Namen sind eingetragene Handelsnamen oder Warenzeichen der Xylem Inc. oder eines seiner Tochterunternehmen. Technische Änderungen vorbehalten. © 2012-2015 WTW GmbH.

Oktober 2015